

spinso





Installation Guide

Step by step guide for download and installation

Index



🚣 Installation Guide

1.	Index	 pg 2
2.	Download & Install	 pg 3
3	Login	ng 6

Download & Install

Installing ServiceDesk Lite is quiet easy. A simple setup wizard will guide you through the entire installation process. Follow these step by step instructions to help you install ServiceDesk Lite on your computer.



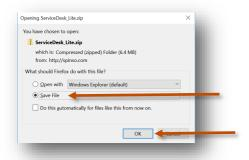
Prerequisite

Operating system Windows Xp, Windows 7, 8, 8.1 or Windows 10 For windows Xp - Dot net 2.0 free runtime from Microsoft is available on our website



Download installer from our website

http://spinso.com/ServiceDesk/downloads/ ServiceDesk_Lite.zip

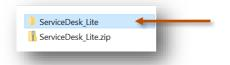


Select Save File to save on our desktop

Click on Ok

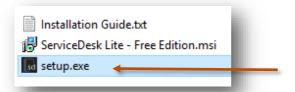


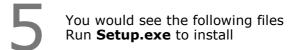
Extract Zip file Right Click on zip file & Click Extract All



ServiceDesk_Lite folder will be created on desktop.

Open the folder ServiceDesk_Lite







Note: Incase you are prompted for unknown publisher error

Click on More Info

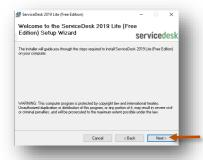
Click on Run anyway to continue



We do not recommend you to run Setup.exe directly from ServiceDesk_Lite.zip file Please unzip the ServiceDesk_Lite.zip file and run the setup from extracted folder



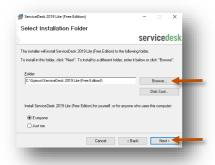
Click on **Next** button



Click on **Next** button



Select I Agree Click on Next button



If you wish to change the installation path, Click on "**Browse**" and select the path for installation We would recommend default path

Click on **Next** button



Click on **Next** button



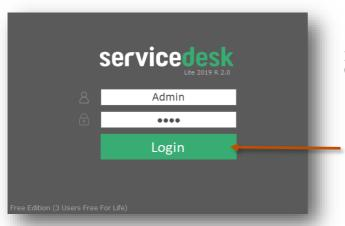
Click on **Close** button

Login



After you install ServiceDesk you can click on the ServiceDesk icon on your desktop to launch the application

You can also launch the application from Start - Program Files - Spinso - ServiceDesk



In trial mode ServiceDesk login screen would Open with default login name and password

Default login details Login Name : admin Password: demo





Please note

You can change the password in **Master- Employee (user)** Screen Once you change the password Login screen will not load default login and password

Other software's

salestracker Sales CRM

TimeTrocker'
Project Timesheet

 $\chi_{
m plore}$ Digital catalog software



Spinso

601, 6th Floor, Odyssey IT Park, Road No.9, Wagle Estate, Thane (W) - 400 604. Maharashtra, INDIA