spinso





Installation Guide (Trial Edition)

Step by step guide for download and installation

Index



🚣 Installation Guide

1.	Index	pg 2
2.	Download & Install	pg 3
3.	Login	pg 6

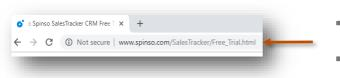
Download & Install

Installing SalesTracker Basic Trial is quiet easy. A simple setup wizard will guide you through the entire installation process. Follow these step by step instructions to help you install SalesTracker Basic Trial on your computer.



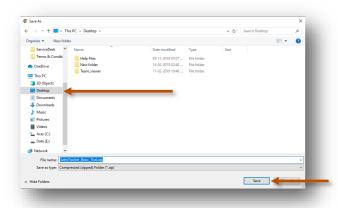
Prerequisite

Operating system Windows Xp, Windows 7, 8, 8.1 or Windows 10 For windows Xp - Dot net 2.0 free runtime from Microsoft is available on our website



Download installer from our website

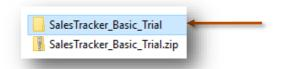
http://www.spinso.com/SalesTracker/ downloads/free-trial/ SalesTracker_Basic_Trial.zip



Select **Desktop** to save on our desktop

Click on Save





SalesTracker_Basic_Trial folder will be created on desktop.

Open the folder SalesTracker_Basic_Trial



You would see the following files Run **Setup.exe** to install



Note: Incase you are prompted for unknown publisher error Click on **More Info** Click on **Run anyway** to continue

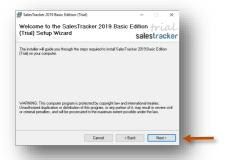


Note

We **do not** recommend you to run Setup.exe directly from SalesTracker_Basic_Trial.zip file Please unzip the SalesTracker_Basic_Trial.zip file and run the setup from extracted folder



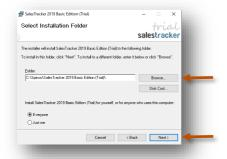
6 Click on **Next** button



Click on **Next** button

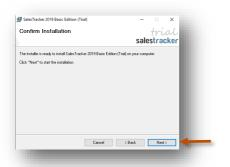


Select I Agree
Click on Next button



If you wish to change the installation path, Click on "**Browse**" and select the path for installation We would recommend default path

Click on **Next** button



Click on **Next** button



Click on **Close** button

Login



After you install SalesTracker you can click on the SalesTracker icon on your desktop to launch the application

You can also launch the application from Start - Program Files - Spinso - SalesTracker



In trial mode SalesTracker login screen would Open with default login name and password

Default login details Login Name : admin Password: demo



Please note

You can change the password in **Master- Employee (user)** Screen Once you change the password Login screen will not load default login and password

Other software's

servicedesk Service CRM

TimeTrocker'
Project Timesheet

$\chi_{ m plore}$ Digital catalog software



601, 6th Floor, Odyssey IT Park, Road No.9, Wagle Estate, Thane (W) - 400 604. Maharashtra, INDIA